# **Opening Remarks**

By Secretary, Ministry of Women and Child Development

# POSHAN Abhiyaan

PM's Overarching Scheme for Holistic Nourishment

18<sup>th</sup> April 2018

सही पोषण - देश रोशन

## Brief

POSHAN Abhiyaan

PM's Overarching Scheme for Holistic Nourishment

सही पोषण - देश रोशन

Government of India has approved setting-up of POSHAN Abhiyaan with a three year budget of ₹ 9046.17 Crore commencing from 2017-18.

Government budgetary support would be 60:40 between Centre and States/UTs, 90:10 for NER and Himalayan States and 100% for UTs without legislature.

03

01

02

₹ 584 crore already released to States/UTs during 2017-18.

04

Loan of **USD** 200 million sanctioned by World Bank for Phase-I.



Prevent and reduce Stunting in children (0- 6 years) @ 2% per annum

Prevent and reduce under-nutrition (underweight prevalence) in children (0-6 years) @ 2% per annum

Reduce Low Birth Weight (LBW) @ 2% per annum

Reduce the prevalence of anemia among young Children(6-59 months) @ 3% per annum

Reduce the prevalence of anemia among Women and Adolescent Girls in the age group of 15-49 years @ 3% per annum



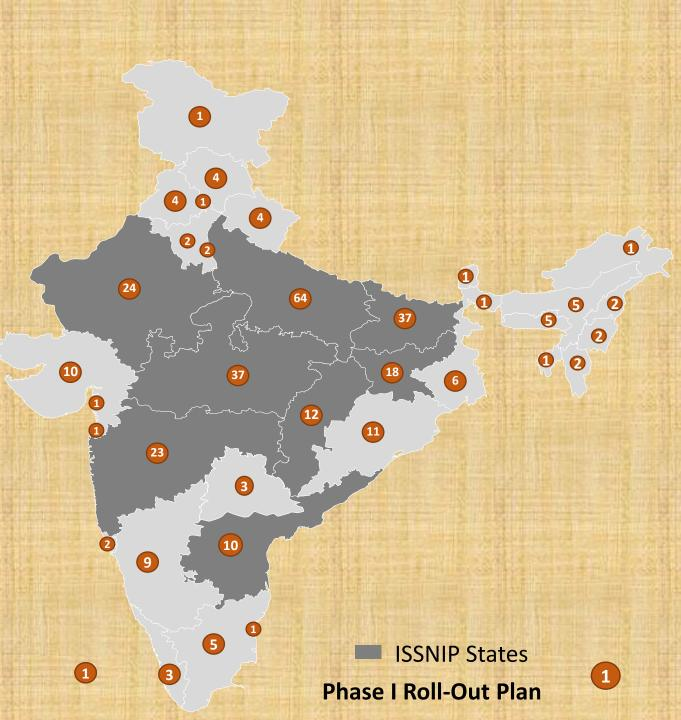
bring down stunting of children in the age group of 0-6 years from 38.4% to 25% by the year 2022

## **Roll Out**

315 districts identified on prevalence of stunting in 1<sup>st</sup> phase

#### 235 districts to be covered in 2018-19

#### **Remaining Districts in 2019-20**

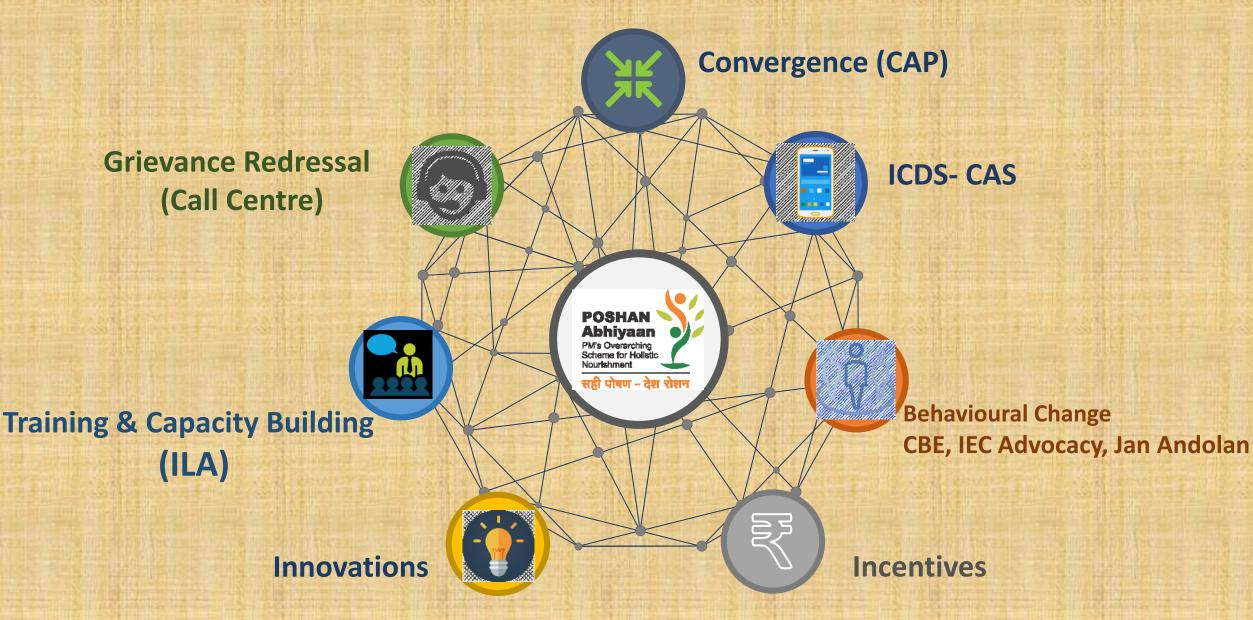


#### **Roll Out Phase II : POSHAN Abhiyaan**

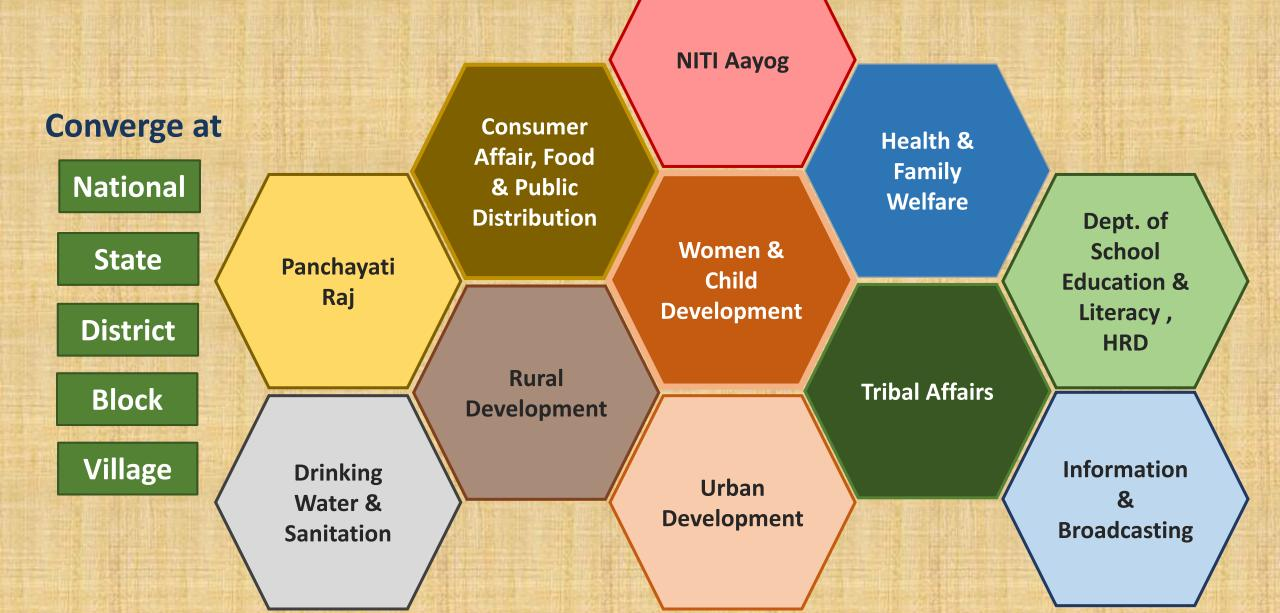


	Total	Phase		Balance		Total		Pha	Balance	
State/UT	Districts	I II	Total I + II	Districts	State/UT	Districts	I	II	Total I + II	Districts
Andaman & Nico	bar		1		Kerala	14	3	0	3	11
Island	3	1 0	1	2						
					Madhya Pradesh	51	37	14	51	0
<b>Arunachal Pradesh</b>	21	1 8	9	12						
					Manipur	16	2	10	12	4
Bihar	38	37 1	38	0		Strate annual a	SILL PROPERTY.		and the state of the state of the	
					Mizoram	8	2	2	4	4
Chattisgarh	27	12 1	5 27	0		- P.Cr.	A.+. 31 +-		P.C. David	De Pers
					Odisha	30	11	13	24	6
Daman and Diu	2	1 1	2	0						
		A PROPERTY AND			Punjab	22	4	3	7	15
Goa	2	2 0	2	0	0.111		CENTER IN			
	Contract Statistics in				Sikkim	4	1	1	2	2
Haryana	22	2 1	2 14	8		24	2	10	24	10
					Telangana	31	3	18	21	10
Jammu & Kashmir	22	1 8	9	13	Litter Dredeck	75	CA	11	75	0
	20	0			Uttar Pradesh	75	64	11	75	0
Karnataka		9 1		11	Most Parcel	22	C	14	20	2
	Balance – 16	7 Distric	cts for Phase III	West Bengal	23	6	14	20	3	

### **Components of POSHAN Abhiyaan**



### **Converge to Transform**







### Thank You